

0116 284 9900 | Orders@oem.co.uk | www.oem.co.uk

EXTERNAL BOLT-ON HINGE 180° FIXED/LIFT-OFF DESIGN

322112 External bolt-on hinge, 180°, 2 part lift off hinge, 25.5x34mm



Industrilas When access counts

- External installation
- · Steel, brass
- · Left or right installation



Surface-mounted block hinge from Industrilås for external mounting. Can be mounted universal right or left mounting.

With this hinge you get an opening angle of 180°.

The two-piece version is detachable.

The three-piece version is not removable, i.e. "fixed".

The three-piece version with a middle part is used for a recessed door.

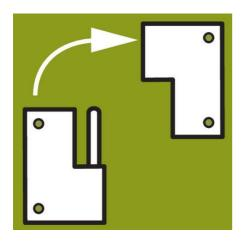
The hinges are delivered unassembled.

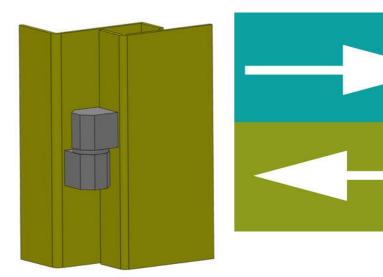
M6 nuts and washers for mounting are included.

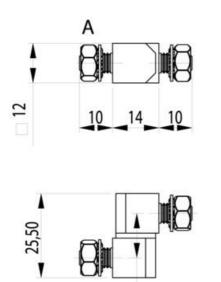
Also available in stainless steel version

TECHNICAL DATA

Material	Zinc-plated steel
Material of shaft	Brass
Material washer	Brass
Opening angle	180 °







13,50

